Arion Bank in brief

30.09.2022





44.8% Cost-to-income





Rating from S&P Long term: BBB Short term: A-2 Outlook: Stable

Rating from Moody's

Long term: Baa1 Outlook: Positive







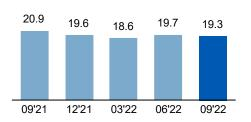
- Arion Bank provides services to households, corporates, institutions and investors. The Bank has three business segments: Retail Banking, Corporate & Investment Banking (CIB), and Markets. The service offering is further augmented by the subsidiaries Stefnir and Vördur. Stefnir is an Icelandic fund management company, and Vördur is an insurance company providing non-life and life insurance with sales channels through CIB and Retail Banking
- Arion Bank plays an important role in the community through financing of progressive and sustainable initiatives in the community. Sustainability is an integral part of the Bank's day-to-day activities, its decision-making and processes
- The diverse service offering at Arion Bank means that the revenue base is broad and the loan portfolio is well diversified between retail and corporate customers. The high percentage of mortgages and the healthy distribution of loans across different sectors reduces credit risk
- The Bank is a market leader in digital solutions and innovation. Numerous new digital solutions have been launched in the past few years, enhancing service to customers and making the Bank's operations more efficient, which in the long term reduces operating expenses across the Bank
- The Bank places a strong emphasis on customer experience, both in digital and face-to-face services, and meeting the financial needs of our customers via a customized product offering and quality financial services which contribute to the success of our customers and society as a whole



Net interest margin (%)

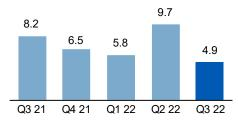


CET 1 ratio (%)

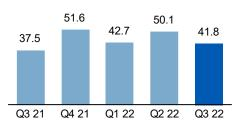


Key figures (ISK m)	9M 2022	9M 2021
Netearnings	20,393	22,093
ROE	14.8%	15.2%
Net interest margin	3.1%	2.7%
Cost to income ratio	44.8%	41.9%
Operating income / REA	6.5%	7.6%
	30.09.2022	31.12.2021
Totalassets	1,427,886	1,313,864
Loans to customers	1,045,152	936,237
Deposits	739,969	655,476
Borrowings	376,540	356,637
Total equity	186,287	194,598
Stage 3 gross	1.4%	1.9%
Leverage ratio	12.0%	12.7%
Number of employees	777	751
EUR/ISK	141.32	147.60

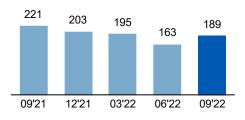
Net earnings (ISK billion)



Cost-to-income ratio (%)



LCR ratio (%)



Disclaimer

This document has been prepared for information purposes only and should not be relied upon, or form the basis of any action or decision, by any person. Nothing in this document is, nor shall be relied on as, a promise or representation as to the future. In supplying this document, Arion Bank does not undertake any obligation to provide the recipient with access to any additional information or to update this document or to correct any inaccuracies herein which may become apparent.

The information relating to Arion Bank, its subsidiaries and associates and their respective businesses and assets contained in, or used in preparing, this document has not been verified or audited. Further, this document does not purport to provide a complete description of the matters to which it relates.

Some information may be based on assumptions or market conditions and may change without notice. Accordingly, no representation or warranty, express or implied, is made as to the fairness, accuracy, completeness or correctness of the information, forecasts, opinions and expectations contained in this document and no reliance should be placed on such information, forecasts, opinions and expectations. To the extent permitted by law, none of Arion Bank or any of their affiliates or advisers, any of their respective directors, officers or employees, or any other person, accepts any liability whatsoever for any loss howsoever arising from any use of this document or its contents or otherwise arising in connection with this document.

By accepting this document you agree to be bound by the foregoing instructions and limitations.